Regional Meeting SBS Medicaid Conference

MDE Office of Special Education SBS Conference – 8/16/2018 Dana Billings, MA, ABA, MDE Special Education Consultant Kevin Bauer, PhD, MDHHS Medicaid Policy Specialist



AGENDA

- Review Graphed Statewide SWOT Data
- Meet With Regional Groups
- Review Regional SWOT Data
- Create an Action Plan for the 2018-2019 School Year
- Set Up Regional Meeting Dates for the Upcoming School Year



SWOT DATA

- Compiled and uploaded into Excel and Access
- Created Statewide Graphs for Each Main Category:
 - Category Totals
 - Category Priorities
- Regional SWOT Graphs in Folders with Coding Worksheet
- Reports of Raw Data for Each Region in Folder



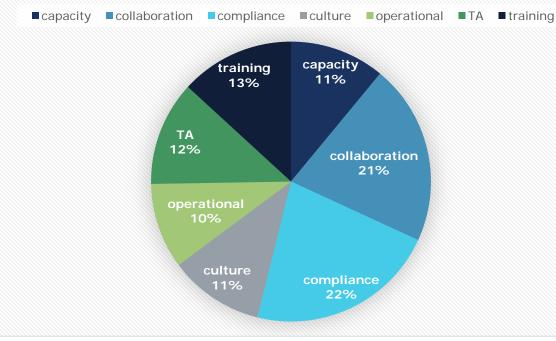
Coding Summary

- Data was Coded
- Main Categories include:
 - Capacity (staff, workload, finances...)
 - Compliance (RMTS, monitoring, codes, qualified staff...)
 - Collaboration (region/state, state/local, finance, communication...)
 - Culture (attitude, support...)
 - Operational (systems, CHAMPS, Illuminate...)
 - TA (technical assistance) (website, newsletters, tip sheets...)
 - Training (trainers, trainees, material...)



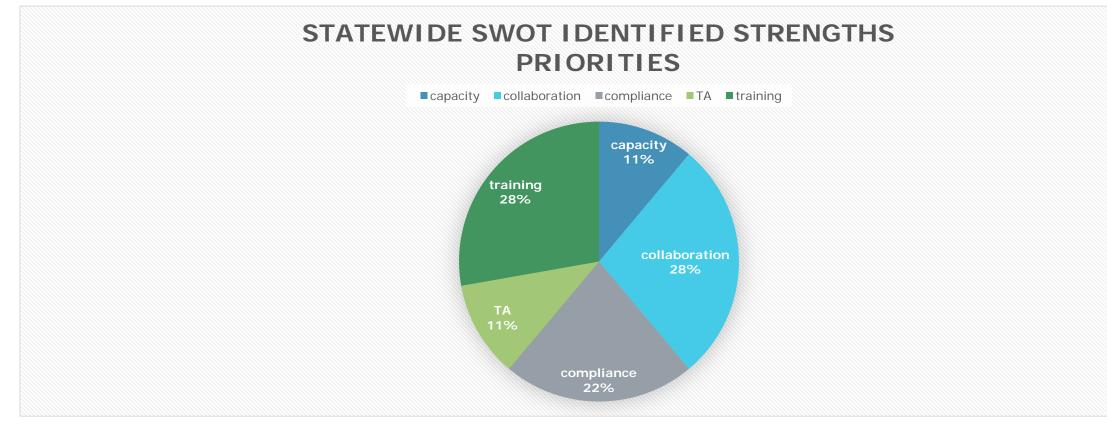
Statewide SWOT Identified STRENGTHS







Statewide SWOT Identified Strengths PRIORITIES





Statewide SWOT Identified WEAKNESSES

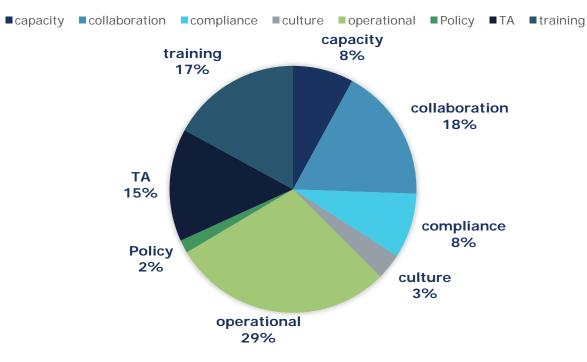
STATEWIDE SWOT IDENTIFIED WEAKNESSES

■ capacity ■ collaboration ■ compliance ■ culture ■ operational ■ Policy ■ TA ■ training training 17% capacity 27% TA 5% Policy 1% collaboration operational 7% 18% compliance culture 17% 8%



Statewide SWOT Identified Weaknesses PRIORITIES

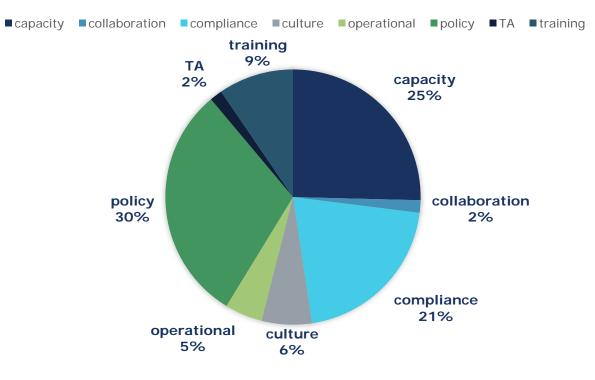
STATEWIDE SWOT IDENTIFIED WEAKNESSES PRIORITIES





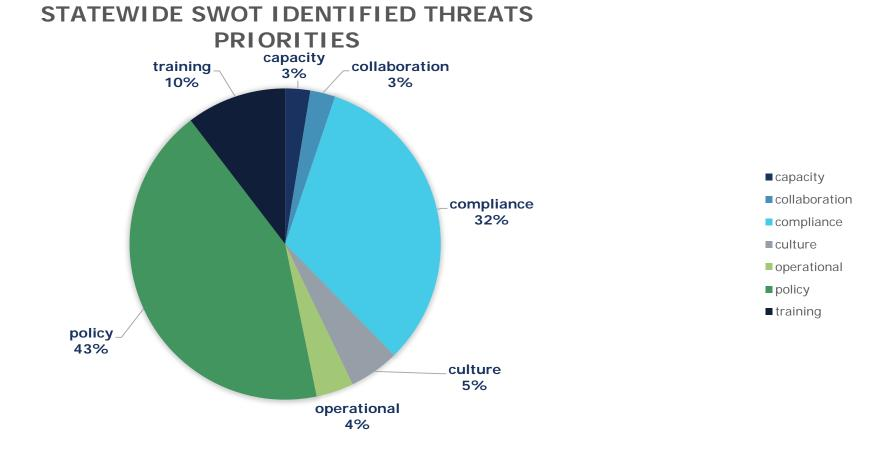
Statewide SWOT Identified THREATS

STATEWIDE SWOT IDENTIFIED THREATS



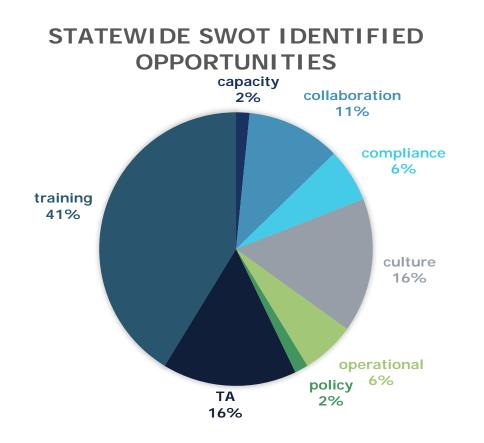


Statewide SWOT Identified Threats PRIORITIES





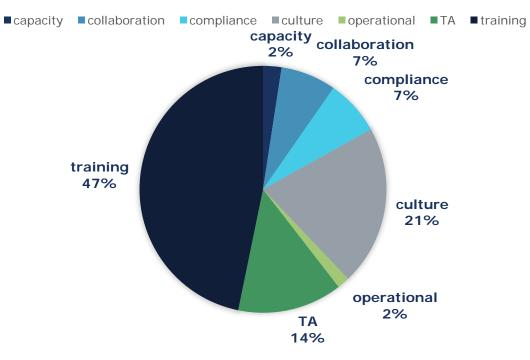
Statewide SWOT Identified OPPORTUNITIES





Statewide SWOT Identified Opportunities PRIORITIES

STATEWIDE SWOT IDENTIFIED OPPORTUNITIES PRIORITIES





Analyzing the Data

Statewide Data Priorities for SBS Medicaid

- Strength Priority
 - Collaboration/Training
- Weakness Priority
 - Operations
- Threat Priority
 - Policy
- Opportunity Priority
 - Training

Next Steps

- Breakdown the Main categories and look at specific needs (Gaps, Differences, Trends, Challenges)
- Determine Actionable Cause and Measurable Goals for 2018-2019
 - Workgroups
 - Deliverables (TA, Supports, Regional Agendas)
- Strategic Activities
- Implement
- Evaluate Progress/Impact



Regional Groups

Content

- PPT of this presentation so you can compare State to Regional data.
- Pie and bar graphs with your regional data
- Raw Data from your Region for each SWOT category
- Asking the Right Questions
- Packet of supports to problem solve data and create actionable steps

- **Action Items**
- Update ISD Contact List
- Roles and Responsibilities within your Regional group (team leader, data specialist, recorder, focus monitor, etc...)
- Analyze the Regional Data and determine Challenge Statement
- Actionable Causes
- Develop Goals and Strategic Activities (How can MDE/MDHHS support you?)
- Data inventory (What do you have that can help you collect data to show progress on your action items?)



MDE Office of Special Education

Contacts

Kevin Bauer

- bauerk2@michigan.gov
- **517-284-1197**
- School-Based Services Policy Specialist

Michigan Department of Health and Human Services 1-800-292-2550

Questions

providersupport@Michigan.gov www.michigan.gov/mdhhs

- Dana Billings
- billingsd1@michigan.gov
- **517-335-2250**
- Special Education Consultant

Michigan Office of Special Education 1-888-320-8384 *Information Line* <u>Mde-ose@michigan.gov</u> www.michigan.gov/specialeducaiton

